

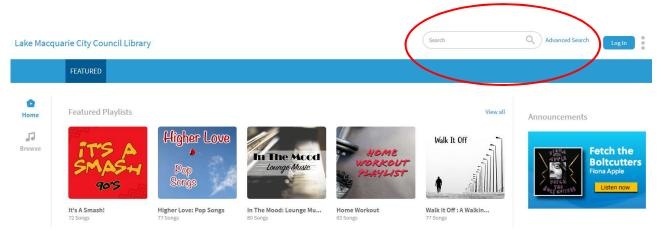


Song tracks download limit of 5 tracks per week Streaming - unlimited

Downloaded songs are yours to keep. Song tracks are in mp3 format. Video are in mp4 format. An internet connection is required to stream music.

1. Log In and browse the collection

- Navigate your web browser to the library website at library.lakemac.com.au
- Click the Explore menu and select the E-Library option
- Select the Freegal Music option
- Log In with your Library card number and PIN
- Browse the collection, use the **Search / Advanced Search bar** option or click **Browse** to view by categories and genres



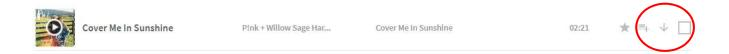
- Click on an album or song cover to view a summary and more details about the title
- · Note your remaining download limit at the top of the screen



Lake Macquarie City Council Library

2. Download songs

• Click the download arrow icon beside the song title to download a song



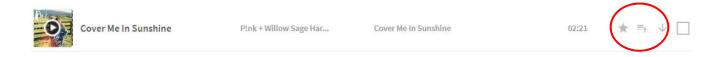
- At the pop up box, select to either **Open** (to immediately play the track) or **Save** the file to your computer or USB
- Click **My Music** on the left hand side of screen to view and manage your downloads and playlists

3. Stream music

- Click on any song title to view a summary and more details about the title
- Click the play button on an individual track to stream the song
- When viewing album details, click the Stream button to stream the whole album
- The music player controls appear at the bottom of the screen

4. Create a playlist

- Click the Add to playlist icon beside the song title and select Create Playlist
- Create a new playlist name and click **Create New Playlist**, your song will automatically be added to this newly created playlist
- Add further songs using the **Add to playlist icon** beside the song title and select the name of the playlist to add to



• Click My Music on the left hand side of screen to view and manage your downloads and playlists